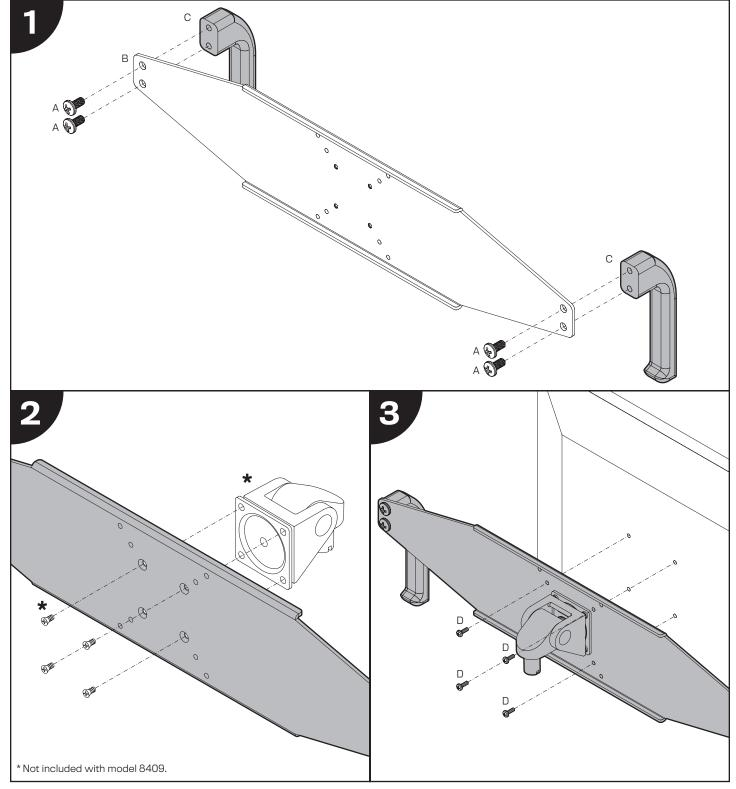


8409 Installation Instructions

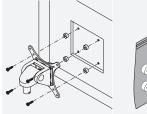


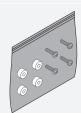
PAGE 1 OF 2

PARTS LIST

ITEM	DESCRIPTION / PART NO.	QUANTITY
A	M8-1.25 x 16mm Phillips Pan Head Screw 709214	4
B O O O O O O O O O O O O O O O O O O O	Small Handle Set Monitor Plate 109075	1
C	Heavy Duty Aluminum Handle 704034	2
D	M4 x 12mm Phillips Pan Head Screw 702096	1 (4-pack)

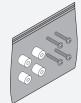
OPTIONAL SPACER KITS In some cases, the mounting surface on your monitor may be recessed further than permitted by VESA* standards. As a result, a spacer kit may be required.





.25" Spacer Hardware Kit

(4) .25" Spacers (4) M4 x 18mm Phillips Pan Head Screws Order # P404923-B



.5" Spacer Hardware Kit

(4) .5" Spacers (4) M4 \times 25mm Phillips Pan Head Screws Order # P404923-C