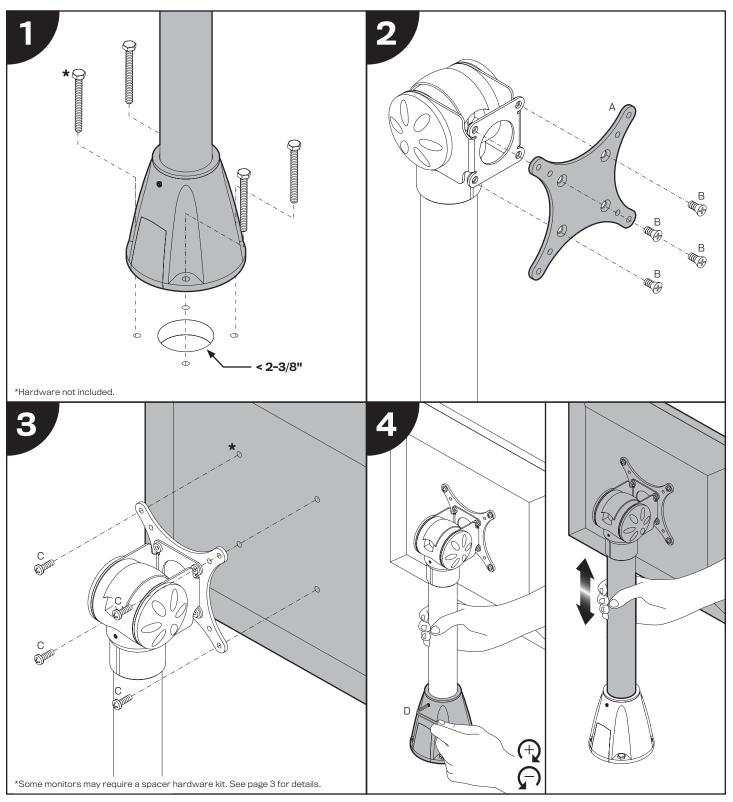
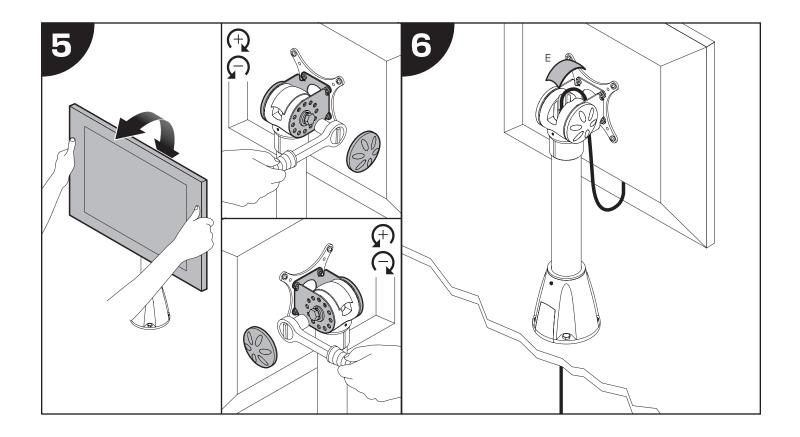


9189 Installation Instructions

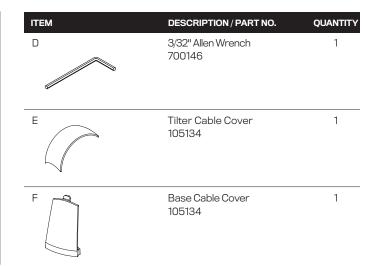


PAGE 1 OF 3

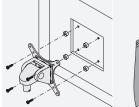


PARTS LIST

ITEM	DESCRIPTION / PART NO. QUANTITY
A	75/100mm VESA® Adapter Plate 1 105587
B	10-32 x 3/8" Phillips Flat Head Screw 1 702281 (4-pack)
c Dimin	M4 x 12mm Phillips Pan Head Screw 1 702096 (4-pack)

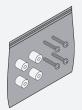


OPTIONAL SPACER KITS In some cases, the mounting surface on your monitor may be recessed further than permitted by VESA® standards. As a result, a spacer kit may be required.





.25" Spacer Hardware Kit (4) .25" Spacers (4) M4 x 18mm Phillips Pan Head Screws Order # P404923-B



.5" Spacer Hardware Kit (4) .5" Spacers (4) M4 x 25mm Phillips Pan Head Screws Order # P404923-C