


9190 Installation Instructions



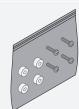
PARTS LIST

| ITEM | DESCRIPTION / PART NO. | QUANTITY |
|----------------|--|-------------------|
| A Polynomial A | 75/100mm VESA® Adapter Pla 105587 | te 1 |
| В | 10-32 x 3/8" Phillips Flat Head Sc 702281 | rew 1 (4-pack) |
| c | M4 x 12mm Phillips Pan Head Sci 702096 | rew 1 (4-pack) |



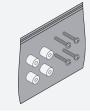
OPTIONAL SPACER KITS In some cases, the mounting surface on your monitor may be recessed further than permitted by VESA® standards. As a result, a spacer kit may be required.





.25" Spacer Hardware Kit

(4) .25" Spacers (4) M4 x 18mm Phillips Pan Head Screws Order # P404923-B



.5" Spacer Hardware Kit

(4) .5" Spacers (4) M4 x 25mm Phillips Pan Head Screws Order # P404923-C