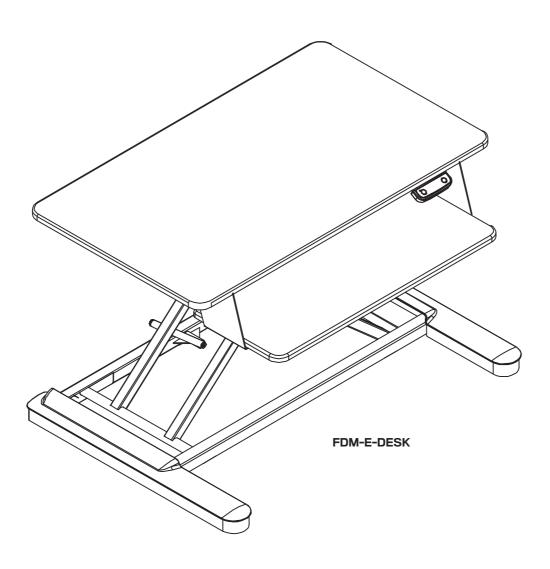


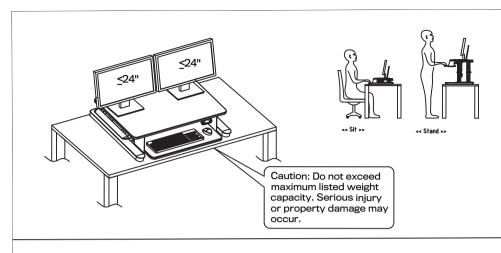
FREEDOM E-DESK

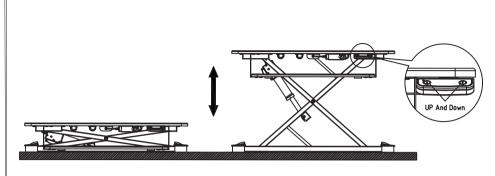
Installation Instructions

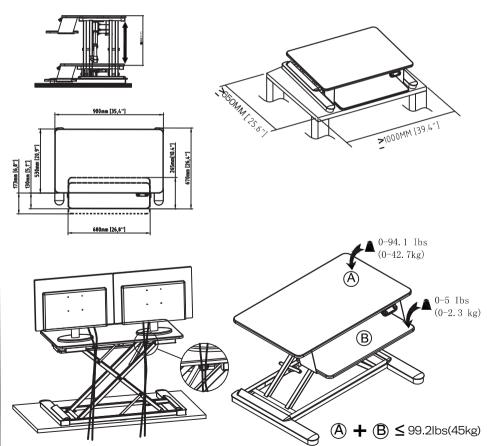


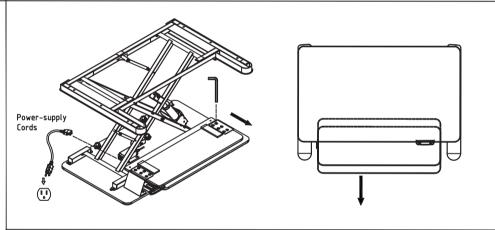
Human Active Technology

800 524 2744 customerservice@team-hat.com team-hat.com









Important Information:

- 1. Heavy product, after opening the box, lift the product from the box with an additional person is recommended.
- 2. After plugging in the power, the power indicator lights up. Press "up button", the worktop raises; press "down button", the worktop goes down.
- 3. Make sure all cord lengths are sufficient to use with this product.