POWER POLE


WORKSTATIONS





POWER WHERE YOU NEED IT.

Power up your workspace with this convenient Power Pole. Compatible with HAT Power & Data Beam and Benching, HAT's Power Pole allows you to safely deliver power where it's needed.



FEATURES

- Configurable Layout: Can be installed in the middle or at the end of the run.
- · Compatible: Compatible with HAT Power & Data Beam and HAT Benching. Ceiling Power Feed Kit required, must be ordered separately.
- Easy Install: Includes power pole, foot, and ceiling trim kit for easy installation.
- Compliant: All state electrical regulations can be met.

SPECIFICATIONS

Finishes In-Stock:

White

Silver

Black

Dimensions: $144" \times 3.25" \times 3.25"$

Weight: 6 lbs.

Part Numbers

PP12-__ Power Pole, end of run PP12-2-__ Power Pole, middle or end of run

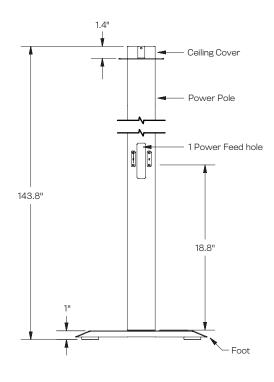
Ceiling Power Feed Kit CFK

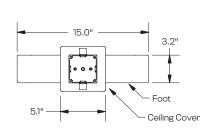
WARRANTY

Electrical & Mechanical Components: 7 years Craftsmanship: Lifetime



PP12





PP12-2

